











NORTHERN TERRITORY TOURISM BUSINESS COUNT & EMPLOYMENT ATLAS



Tourism & Transport Forum (TTF) is proud to present the Northern Territory edition of our popular and respected tourism employment atlas to help inform decision makers, business leaders and the community about the value of tourism to the Northern Territory economy. In addition to its current contribution, tourism has been identified as a 'super-growth' industry that can provide future job and business opportunities across the territory and help to deliver prosperity around Australia.

The Northern Territory Tourism Business Count & Employment Atlas provides information about tourism-related businesses and employment in all Northern Territory electorates. We hope the Atlas will help reinforce the importance of tourism and the visitor economy to every part of the territory.

Margy Osmond

Chief Executive Officer

Image Credits: Airboat Safari, Bamurru Plains, NT — Wild Bush Luxury | Mt Borradaile, Arnhemland, NT — Tourism Australia | Sailing, Darwin, NT — Tourism Australia | Uluru Camel Tours, Uluru Kata Tjuta National Park, NT — Uluru Camel Tours | Larapinta Trail by World Expeditions, Charlie's Camp, West MacDonnell Ranges, NT — World Expeditions / Great Walks of Australia | Longitude 131, Yulara, NT — Baillies Longitude 131 | Mindil Beach Market, Darwin, NT — Tourism Australia

Note: Figures in all tables are rounded to the nearest hundred, so some figures may not sum to totals. Results less than 100 are not reported.

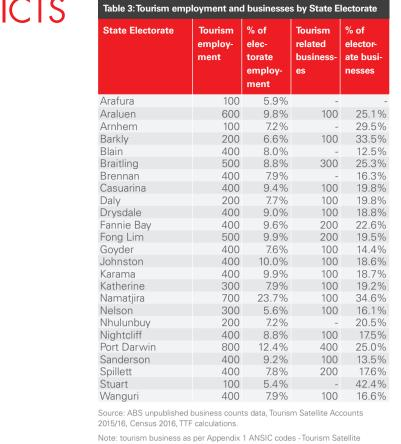
Table 1: Tourism employment in the Northern Territory		
Industry	Tourism employment	
Accommodation	1,700	
Cafes, restaurants and takeaway food services	2,100	
Clubs, pubs, taverns and bars	400	
Rail transport	-	
Road transport and transport equipment rental	700	
Air, water and other transport	1,000	
Travel agency and tour operator services	500	
Cultural services	200	
Casinos and other gambling services	100	
Other sports and recreation services	200	
Retail trade	1,500	
Education and training	500	
All other industries	300	
TOTAL	9,200	
C T		

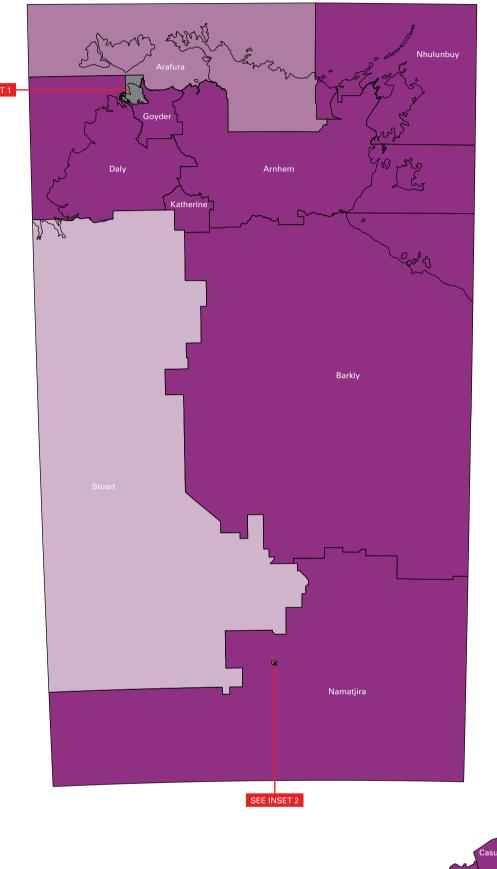
Electorate	Tourism employment	% of total employment
Namatjira	700	23.7%
Port Darwin	800	12.4%
Johnston	400	10.0%
Fong Lim	500	9.9%
Karama	400	9.9%
Araluen	600	9.8%
Fannie Bay	400	9.6%
Casuarina	400	9.4%
Sanderson	400	9.2%
Drysdale	400	9.0%

Source: TTF calculations, Tourism Satellite Accounts 2015/16, Census 2016.

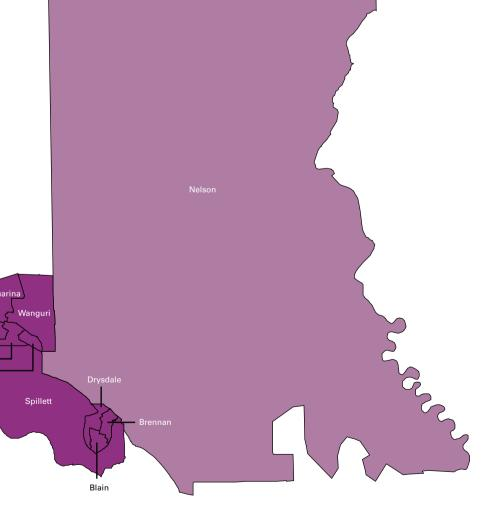
For further information, please contact: Tourism & Transport Forum (TTF) Level 6, 7 Macquarie Place Sydney NSW 2000 T: +61 2 9240 2000

NORTHERN TERRITORY ELECTORAL DISTRICTS





INSET 1



INSET 2

Nightcliff

Sanderson Karama Fong Lim





